



2

RAISE YOUR GAME HYVA PERFORMANCE



TOP SOLUTIONS

1 TPP

- **Top protection painting** Top quality cataphoresis treatment and paint process on all crane components ensures higher value retention and durability.
- Bolts and nuts protected by Geomet® treatment: 890% more resistance against corrosion.

Top quality protection for harsh environment



• Extra Extension Speed - The market is always demanding more speed along with the highest possible safety. EES is the answer. Through the use of a specially designed counterbalance valve, this system increases the extension speed without affecting the crane's safety.

Save time, precise work, increase efficiency

3 LAS

• Liftrod Articulating System - Joins forged double linkages on the column and second boom. Its design raises the mechanical advantage of the articulation to provide consistent force through all working angles.

Precision and versatility for all working positions

4 DLD

• **Dynamic Load Diagram** - After the stabilization, operator can select the load to be lifted. Display shows the permitted crane outreach based on the stability and the load selected.

Crane lifting capacity always under control in all stabilizer positions

5 SDS

• **Smooth Descent System** - Uses a special counterbalance valve to reduce boom oscillation, the result for the user is incredible precision in unloading operations.

Control and precision of the movement

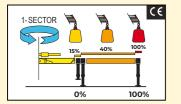


\in

CRANE CONTROL SYSTEM



A-CLASS



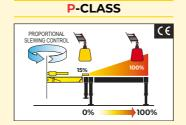
- · N.2 step stabilizer beams
- · N.1 sector on slewing
- Mono-area pressure limit



PROPORTIONAL SLEWING CONTROL

- · N.2 step stabilizer beams
- · Proportional slewing control
- Truck side independent





- Proportional stabilizers control
- Proportional slewing control
- Truck side independent

HUMAN MACHINE INTERFACE



BRIGHT LED PANEL



Available for the entire range till 28Tm. Highly user-friendly design, with buttons and LED lights. Dedicated led lights to identify the position of each stabilizer. New 3-digits display has been added to inform the operator about alarms and errors.



INTELLIGENT DISPLAY 4.3"



Up to 6 languages available.

Full color new display. Offers more information and data compared to the LED Panel. The graphic design and intuitive menu guide the operator and service technician to all the functionality information, statistics and performances



SMART TOP MONITOR 7"



Up to 16 languages available into the software.

Top choice available for the range. Data statistics and crane management, all included into a 7" TFT monitor giving to the operator a higher level of awareness of the crane.

CRANE CONTROLS



MANUAL CONTROL



Crane with manual sequential controls have levers mounted on both sides of the crane. At each control station, the orientation of the controls can be the same up to down or left to right.



LCD REMOTE CONTROL



Each transmitter is equipped with 8 ergonomic proportional levers (6 for Scanreco mini) to control up to 8 functions of the crane. Using two hands, the operator can move 2-3-4 functions at once. This ensures more speed in loading or unloading operations with high precision.



GRAPHIC REMOTE CONTROL



HETRONIC

Top visualization on 3" graphic display on the remote transmitter. Improved crane data visualization and crane control.

Top level class of offer in the range

SMART AND USER-FRIENDLY CONTROLS

Control station distinguished by operator comfort and user-friendly interface derived from dedicated ergonomic and user preference studies



SMART TOP MONITOR 7"Simple and quick access

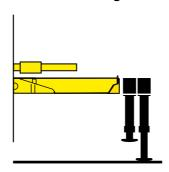
Simple and quick access to all the functions and information

Vertical stabilizers levers

Safe and fast. Excellent supervision of stabilizing operation

TECHNICAL SOLUTIONS TO RAISE RELIABILITY AND SAFETY

New Stability Logic for maximum level of flexibility



 Be free to maximize the use of your crane for all stabilizers' positions.

425° Slewing Angle for quick loading and unloading operation



cranes.Top efficiency and easy to use.

Electronics mind: guaranteed in all conditions



 All electrical components have IP69K enclosures which offer complete protection against water jet and dust penetration providing higher durability and less down time.

OUR INNOVATIONS ARE CHANGING THE GAME

Solutions that are the result of smart engineering



DLD DYNAMIC LOAD DIAGRAM

This system, a first on truck-mounted articulated cranes, optimises stabilisation and makes crane operation safer and more efficient, allows the driver to verify in advance the crane lifting capacity based on the truck stability.

A display shows the outreach available for the load selected and the actual boom slewing position.



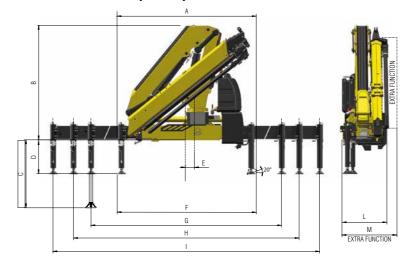
A TEAM OF SKILLED AND **CARING SPECIALISTS**

Easy installation and smart calibration cranes, combined with a high level of service, make Hyva the best partner for your business - all over the world



TECHNICAL INFORMATION HC111

Dimensions (mm)




				ı		1
	E1	E2	E3	E4	E5	
_						l
Α	2280	2280	2280	2280	2280	l
В	2110	2110	2110	2110	2110	l
С	1382	1382	1382	1382	1382	l
D	635	635	635	635	635	l
E	160	160	160	160	160	l
F	2305	2305	2305	2305	2305	l
G	3300	3300	3300	3300	3300	l
Н	4805	4805	4805	4805	4805	l
ı	5765	5765	5765	5765	5765	l
L	840	840	840	840	885	l
М	885	885	885	885	950	l

Load diagrams











Standard features

Designed in accordance with: EN12999:2020 + EN13849 Design class: HC1-HD4

- Multifunctional radio remote control
- Sauer Danfoss PVG32
- Load limit device
- P-LCS Proportional Lift Control System
- Flanged valves
- Oil tank
- Manually extendable stabilizers
- Internal stabilizers pipes
- Fixed stabilizer cylinders
- Swivel stabilizer foot
- Centralized greasing system
- EES Extra Extension Speed
- SDS Smooth Descent System
- LAS Liftrod Articulating System
- A Class Crane Control System (CE)
- LED panel Human Machine Interface (CE)

ONE CRANE, MANY APPLICATIONS

Thanks to the extensive range of accessories and attachments



Building



Construction



Environment

Oil&Gas







Technical specifications

		E1	E2	E3	E4	E5
Lift Moment	tm	10,2	9,9	9,4	9,0	8,7
Slewing Angle	0	425	425	425	425	425
Working pressure	bar	315	315	315	315	315
Oil tank capacity	I	75	75	75	75	75
Max Oil flow	l/min	40	40	40	40	40
Max lifting height	m	9,5	11,3	13,3	15,4	17,5
Standard crane weight k		1315	1425	1530	1625	1715



M.T.T. ton 10 - G.V.W. ton 10

Logistics



Maintenance



Mining

Rental



Tipping Solutions | Container Handling | Waste Handling | Cranes



Hyva is a leading provider of innovative and highly efficient transport solutions for commercial vehicles used in transport, construction, mining, materials handling and environmental service industries.

Founded in 1979 in the Netherlands, the company has a global presence with more than 30 wholly owned subsidiaries, extraordinary service coverage and 14 manufacturing facilities in Brazil, China, Europe and India.

For more information on Hyva, please visit www.hyva.com

or follow us on:



Hyva Holding B.V.

Antonie van Leeuwenhoekweg 37 2408 AK Alphen aan den Rijn The Netherlands Telephone: +31 (0)172 - 42 35 55 info@hyva.com www.hyva.com



Quality and environmental certified

DEALED STAME

Data, descriptions, and illustrations pertain only and uniquely to models sold at the time of printing of this brochure. After the date of printing, this information is purely indicative and not binding upon HYVA. Future modifications are solely at the discretion of HYVA and are always in compliance with applicable and perturent safety standards. To obtain updated data, descriptions, and illustrations, contact the manufacturer or your reseller. Cranes manufactured and/or marketed by HYVA. HYVA is not responsible for the special applications depicted. Crane applications and accessories described herein are only examples. Some applications and accessories described herein are only examples. Some applications and accessories to the approved for use in CE countries or other areas. It is the installer's responsibility to ensure that the crane is applied correctly, and that its application, installation, and accessories maintain safety and comply with all local laws.