

DEALER STAMP





2 REFUSE COLLECTION MICRO NEW R-LINE - 3

INNOVATIONS THAT BRINGS A BETTER ENVIRONMENT





INNOVATIONS THAT BRINGS A BETTER ENVIRONMENT



Container

High tensile and wearable steels for longer lifetime.

Carriage plate
To compact the waste into the container.

Sweeper plate
To sweep the waste into the container with high capacity.

Container

Light weight container for more payload.

Unload angle

High tipping hinge for dispose into other compactor.

Bin lifter

Lift 120L/ 240L/ 360L/ 660L/ 1100L bins with a 70% water level without spillage or leakage.

Container

No Leakage by the trapezoidal container.

Loading and

unloading
Unloading of the body
from the cabin for safe operation.

Container

Smooth side wall for better appearance.

Better driving comfort by better axle load distribution of the vehicle.

SUCCESS FACTORS

- Small vehicle to enter narrow street and small area, door to door collection.
- Connect as Transfer concept to dispose the waste into MC or SC concept.
- Connect as Satellite concept to dispose the waste into RCB concept.

Stabilizer legs
For more stability during the discharging.

Collection efficiency Higher capacity can automatic be set.

Electric system

Movement operated by the electrical CE certified system.

REFUSE COLLECTION MICRO R-LINE - 7

INNOVATIONS THAT BRINGS A BETTER ENVIRONMENT






REFUSE COLLECTION MICRO NEW R-LINE - 9

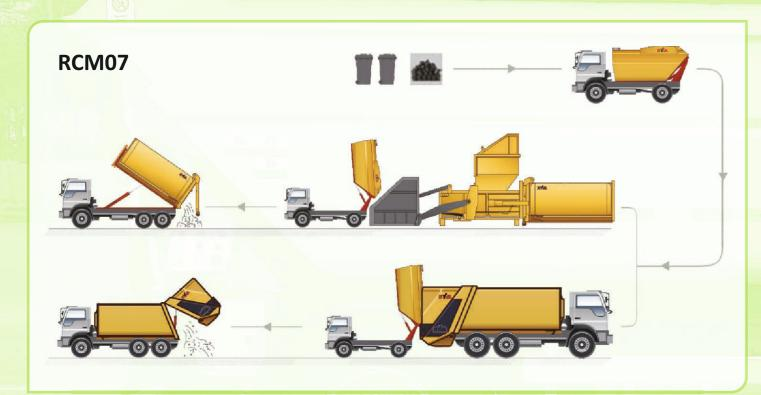
WORKFLOW

SPECIFICATIONS



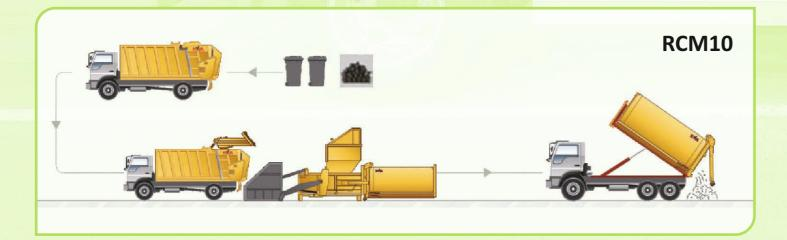


Item	Specifications		
Body type	RCM03	RCM07	RCM10
Recommended GVW (kg)	2000-4000	5000-8000	8000-12000
Body size (L*W*H) (mm)	2801x1514x1473	3965x1885x1674	4953x2290x1760
Super structrure total weight (kg)	870	1900	3800
Size body (m³)	3.5	7	10
Bin lifter capacity (kg)	250	500	500
Bin type	EN 840 - 120L/240L/360L	EN 840 - 120L/240L/360L/660L/1100L	EN 840 - 120L/240L/360L/660L-1100L
Bin lifter cycle time (sec)	14	15	19
	100000		











REFUSE COLLECTION MICRO NEW R-LINE - 11