

We move your world

RAISE YOUR GAME HYVA PERFORMANCE

HYVA PERFORMANCE 6 3 1

TOP SOLUTIONS

1 TPP



• Bolts and nuts protected by Geomet® treatment: 890% more resistance against corrosion.

Top quality protection for harsh environment



2 EES

• Extra Extension Speed - The market is always demanding more speed along with the highest possible safety. EES is the answer. Through the use of a specially designed counterbalance valve, this system increases the extension speed without affecting the crane's safety.

Save time, precise work, increase efficiency



• Liftrod Articulating System - Joins forged double linkages on the column and second boom. Its design raises the mechanical advantage of the articulation to provide consistent force through all working angles.

Precision and versatility for all working positions



4 DLD

• **Dynamic Load Diagram** - After the stabilization, operator can select the load to be lifted.

Display shows the permitted crane outreach based on the stability and the load selected.


Crane lifting capacity always under control in all stabilizer positions



5 MT

 Magic Touch System - Allows the driver to open the crane from transport position to working position and back by pushing a single lever on the radio transmitter (or a button on the display).

Crane Automatic folding/unfolding



6 SDS

• **Smooth Descent System** - Uses a special counterbalance valve to reduce boom oscillation, the result for the user is incredible precision in unloading operations.

Control and precision of the movement



TECHNICAL SOLUTIONS TO RAISE RELIABILITY AND SAFETY

Safety first: always stable



- More than 40 stabilizer configurations to ensure safe positioning of the truck in all ground conditions.
- Assisted tiltable stabilizers are the smart solution. Equipped with a gas spring, they provide effortless movement

425° Slewing Angle



cranes.Top efficiency and easy to use.

Electronics in mind: guaranteed in all conditions



 All electrical components have IP69K enclosures which offer complete protection against water jet and dust penetration providing higher durability and less down time.

Safety Performance Efficiency



H₃XL

With a 3" TFT display and ergonomic keyboard, the crane operator can select optimum functional parameters. The system controls the stability with 2-step beam outreach monitoring and continuous slewing control.



H4XL

A 7" colour display with integrated keyboard gives the operator a higher level of awareness of the crane operation and allows selection of the best parameters for effective use.

The system detects the exact position of the beams and proportionally calculates the stability.

SMART AND USER-FRIENDLY CONTROLS

Control station distinguished by operator comfort and user-friendly interface derived from dedicated ergonomic and user preference studies



7" color display Simple and quick access to all the functions and information

Vertical stabilizers levers Safe and fast. Excellent supervision of stabilizing operation

OUR INNOVATIONS ARE CHANGING THE GAME

Solutions that are the result of smart engineering

DLD DYNAMIC LOAD DIAGRAM



This system, a first on truck-mounted articulated cranes, optimises stabilization, makes crane operation safer and more efficient and allows the driver to verify in advance the crane lifting capacity based on truck stability.

A graphic display shows the outreach available for the load selected and the actual boom slewing position.

MT MAGIC TOUCH



This easy-to-use function improves driver attention, promotes safety, saves time and increases productivity.

Once the truck is stabilized, a graphic display allows the driver to automatically unfold the crane to a working position and fold the crane from any position to transport position.

Wide range Radio selection











Hetronic NOT CE Hetronic CE Scanre
Basic

4



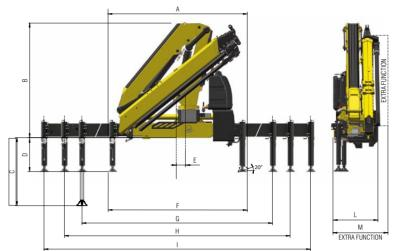
A TEAM OF SKILLED AND **CARING SPECIALISTS**

Easy installation and smart calibration cranes, combined with a high level of service, make Hyva the best partner for your business - all over the world



TECHNICAL INFORMATION HC91

Dimensions (in)



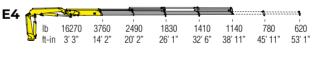
	E1	E2	E3	E4	E5	
Α	91	91	91	91	91	
В	83	83	83	83	83	
С	47	47	47	47	47	
D	21/24	21/24	21/24	21/24	21/24	
E	7	7	7	7	7	
F	90	90	90	90	90	
G	130	130	130	130	130	
Н	189	189	189	189	189	
1	227	227	227	227	227	
L	32	32	32	32	34	
М	34	34	34	34	36	

Load diagrams











Standard features

Designed in accordance with EN12999 Design class: HC1-HD4

- Cross controls
- Flanged valves
- Oil tank
- Manually extendable stabilizers
- Fixed stabilizer cylinders
- Swivel stabilizer foot
- Centralized greasing system
- EES Extra Extension Speed
- SDS Smooth Descent System
- LAS Liftrod Articulating System
- H3XL Crane control system (CE)

ONE CRANE, MANY APPLICATIONS

Thanks to the extensive range of accessories and attachments



Building







Gardening











Technical specifications - EN12999 - HC1- HD4

		E1	E2	E3	E4	E5
Lifting Moment	lb-ft	60800	58600	55000	53500	50600
Slewing Angle	•	425	425	425	425	425
Working pressure	psi	4570	4570	4570	4570	4570
Oil tank capacity	gal	19,8	19,8	19,8	19,8	19,8
Max Oil flow	gal/min	10,6	10,6	10,6	10,6	10,6
Max lifting height	ft-in	30' 6"	35' 9"	43' 0"	49' 6"	56' 9"
Standard crane weight lb		2680	2875	3075	3265	3430



G.V.W. lb 17640



Tipping Solutions | Container Handling | Waste Handling | Cranes

110 countries +3,500 employees 20,000 customers +30 subsidiaries 12 production facilities



Hyva is a leading provider of innovative and highly efficient transport solutions for commercial vehicles used in transport, construction, mining, materials handling and environmental service industries.

Founded in 1979 in the Netherlands, the company has a global presence with more than 30 wholly owned subsidiaries, extraordinary service coverage and 12 manufacturing facilities in Brazil, China, Europe and India.

For more information on Hyva, please visit www.hyva.com

or follow us on:



Hyva Corporation

864 Lively Blvd, Wood Dale, IL 60191 USA

Telephone: +1 630 227 9020 Fax: +1 630 227 9029 salesusa@hyva.com www.hyva.com www.hyvacrane.com



Quality and environmental certified

DEALER STAMP

Data, descriptions, and illustrations pertain only and uniquely to models sold at the time of printing of this brochure. After the date of printing, this information is purely indicative and not binding upon HYVA. Future modifications are solely at the discretion of HYVA and are always in compliance with applicable and pertinent safety standards. To obtain updated data, descriptions, and illustrations, contact the manufacturer or your reseller. Cranes manufactured and/or marketed by HYVA. HYVA is not responsible for the special applications depicted. Crane applications and accessories described herein are only examples. Some applications and equipment shown may not be approved for use in CE countries or other areas. It is the installer's responsibility to ensure that the crane is applied correctly, and that its application, installation, and accessories maintain safety and comply with all local laws.