

KNUCKLE BOOM CRANES

EDG INE RAISE YOUR GAME

ARTICULATED CRANES WITH ULTIMATE PRECISION AND LIFTING CAPACITY

hyva.com



HYM

0000

RAISE YOUR GAME HYVA PERFORMANCE

3

• **Top protection painting** - Top quality cataphoresis treatment and paint process on all crane components ensures higher value retention and durability. • Bolts and nuts protected by Geomet® treatment: 890% more resistance against corrosion. Top quality protection for harsh environment

2 EES • Extra Extension Speed - The market is always demanding more speed along with the highest possible safety. EES is the answer. Through the use of a specially designed counterbalance valve, this system increases the extension speed without affecting the crane's safety. Save time, precise work, increase efficiency

• Dynamic Load Diagram - After the stabilization, operator can select the load to be lifted. Display shows the permitted crane outreach based on the stability and the load selected. Crane lifting capacity always under control in all stabilizer positions

TOP SOLUTIONS

3 LAS

• Liftrod Articulating System - Joins forged double linkages on the column and second boom. Its design raises the mechanical advantage of the articulation to provide consistent force through all working angles.

Precision and versatility for all working positions

4 DLD

5 SDS

• Smooth Descent System - Uses a special counterbalance valve to reduce boom oscillation, the result for the user is incredible precision in unloading operations. Control and precision of the movement

SMART AND USER-FRIENDLY CONTROLS

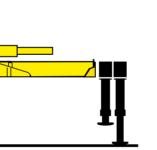
Control station distinguished by operator comfort and user-friendly interface derived from dedicated ergonomic and user preference studies



TECHNICAL SOLUTIONS TO RAISE RELIABILITY AND SAFETY

New Stability Logic for maximum level of flexibility

425° Slewing Angle for quick loading and unloading operation



positions.

• Be free to maximize the use of your crane for all stabilizers'

- angle for medium sized cranes.
- Top efficiency and easy to use.

OUR INNOVATIONS ARE CHANGING THE GAME Solutions that are the result of smart engineering



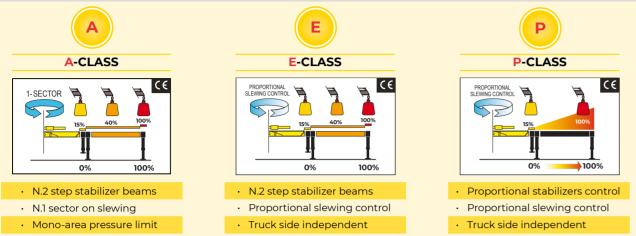
DID DYNAMIC LOAD DIAGRAM

This system, a first on truck-mounted articulated cranes, optimises stabilisation and makes crane operation safer and more efficient, allows the driver to verify in advance the crane lifting capacity based on the truck stability. A display shows the outreach available for the load selected and the actual

boom slewing position.

CE

CRANE CONTROL SYSTEM



HUMAN MACHINE INTERFACE



e move vour world

Available for the entire range till 28Tm. Highly user-friendly design, with buttons and LED lights. Dedicated led lights to identify the position of each stabilizer. New 3-digits display has been added to inform the operator about alarms and errors.



D

Up to 6 languages available. Full color new display. Offers more information and data compared to the LED Panel. The graphic design and intuitive menu

and performances.

guide the operator and service technician to all the functionality information, statistics



SMART TOP MONITOR 7"

Top choice available for the range Data statistics and crane management, all included into a 7" TFT monitor giving to the operator a higher level of awareness of the crane.

CRANE CONTROLS

MANUAL CONTROL



Crane with manual sequential controls have levers mounted on both sides of the crane. At each control station the orientation of the controls can be the same up to down or left to riaht



Each transmitter is equipped with 8 ergonomic proportional levers (6 for Scanreco mini) to control up to 8 functions of the crane. Using two hands, the operator can move 2-3-4 functions at once. This ensures more speed in loading or unloading operations with high precision



HETRONIC

Top visualization on 3" graphic display on the remote transmitter. Improved crane data visualization and crane control. Top level class of offer in the range

SMART TOP MONITOR 7" Simple and quick access to all the functions and information

Vertical stabilizers levers Safe and fast. Excellent supervision of stabilizing operation



Electronics mind: guaranteed in all conditions



 All electrical components have IP69K enclosures which offer complete protection against water jet and dust penetration providing higher durability and less down time.



A TEAM OF SKILLED AND **CARING SPECIALISTS**

Easy installation and smart calibration cranes, combined with a high level of service, make Hyva the best partner for your business - all over the world



ONE CRANE, MANY APPLICATIONS

Thanks to the extensive range of accessories and attachments

Mining



Building



Logistics





Maintenance





Environment

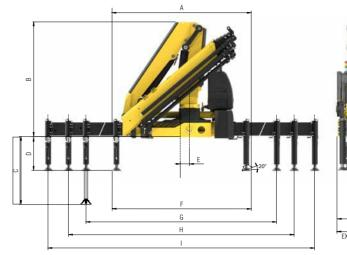
Oil&Gas



Rental

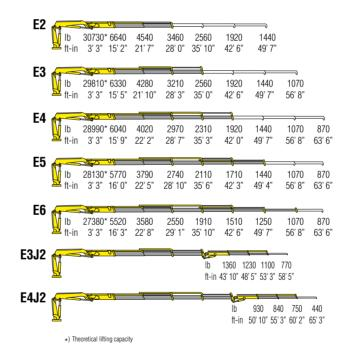
TECHNICAL INFORMATION HC153

Dimensions (in)





Load diagrams



Technical specifications

		E2	E3	E4	E5	E6	E3J2	E4J2
Lifting Moment	lb-ft	100500	97600	95500	92600	89700	67300	68700
Slewing Angle	0	425	425	425	425	425	425	425
Working pressure	psi	4710	4710	4710	4710	4710	4710	4710
Oil tank capacity	gal	34,4	34,4	34,4	34,4	34,4	34,4	34,4
Max Oil flow	gal/min	15,9	15,9	15,9	15,9	15,9	15,9	15,9
Max lifting height	ft-in	40' 0"	47' 3"	54' 2"	61' 4"	68' 11"	65' 3"	72' 2"
Standard crane weight	lb	4010	4265	4495	4720	4915	5015	5280

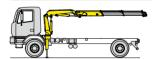
EXTRA FUNCTION
N

	E2	E3	E4	E5	E6	E3J2	E4J2
Α	97	97	97	97	97	97	98
в	92	92	92	92	92	97	99
С	55	55	55	55	55	55	55
D	27	27	27	27	27	27	27
E	7	7	7	7	7	7	7
F	97	97	97	97	97	97	97
G	166	166	166	166	166	166	166
н	213	213	213	213	213	213	213
1	260	260	260	260	260	260	260
L	33	33	33	36	36	38	38
м	37	37	37	39	39	-	-
l							

Standard features

Designed in accordance with: EN12999:2020 + EN13849 Design class: HC1-HD5

- Multifunctional radio remote control
- Sauer Danfoss PVG32
- Load limit device
- P-LCS Proportional Lift Control System
- Flanged valves
- Oil tank
- Manually extendable stabilizers
- Internal stabilizer pipes
- Fixed stabilizer cylinders
- Swivel stabilizer foot
- Centralized greasing system
- EES Extra Extension Speed
- SDS Smooth Descent System
- LAS Liftrod Articulating System
- A Class Crane Control System (CE)
- LED panel Human Machine Interface (CE)



Recommended truck G.V.W. lb 26460



Tipping Solutions | Container Handling | Waste Handling | Cranes

110 countries +3,500 employees 20,000 customers +30 subsidiaries 14 production facilities

Hyva is a leading provider of innovative and highly efficient transport solutions for commercial vehicles used in transport, construction, mining, materials handling and environmental service industries.

Founded in 1979 in the Netherlands, the company has a global presence with more than 30 wholly owned subsidiaries, extraordinary service coverage and 14 manufacturing facilities in Brazil, China, Europe and India.

For more information on Hyva, please visit www.hyva.com

or follow us on:

f 🖸 in 🔘 🔰

300 King Street, Elk Grove Village, IL 60007 USA Telephone: +1 630 227 9020 Fax: +1 630 227 9029 salesusa@hyva.com

Hyva Corporation

www.hyva.com www.hyvacrane.com



environmental certified

DEALER STAMP

Data, descriptions, and illustrations pertain only and uniquely to models sold at the time of printing of this brochure. After the date of printing, this information is purely indicative and not binding upon HVVA. Future modifications are solely at the discretion of HVVA and are always in compliance with applicable and pertinent safety standards. To obtain updated data, descriptions, and illustrations, contact the manufacturer or your reseller. Cranes manufactured and/or marketed by HVVA. HVVA is not responsible for the special applications depicted. Crane applications and accessories described herein are only examples. Some applications and equipment shown may not be approved for use in CE countries or other areas. It is the installer's responsibility to ensure that the crane is applied correctly, and that its application, installation, and accessories maintain safety and comply with all local laws.